Sonicator® 716 Specifications

1.1 General Specifications:

Input: $115 \text{ VAC } (\pm 10\%), 50/60 \text{ Hz}, 0.6 \text{ amperes maximum}$

Certification: The Sonicator 716 complies with the ultrasound

performance standards set forth in the Code of Federal Regulations, Title 21 (Food and Drugs), Part 1050.10.

ETL and C-ETL Listed: Model ME 716 (9801427)

U.S. Patent Numbers: 4,966,131 and 5,095,890

Treatment timer

Indicator: The digital timer indicates time set in minutes and

seconds prior to the start of treatment and treatment time remaining during treatment or when treatment is

temporarily suspended.

Accuracy: ±0.5 minute for times less than 5 minutes

±10% for times from 5 to 10 minutes

±1.0 minute for times greater than 10 minutes

Maximum treatment time: 29 minutes

Size: 4.3 in (H) x 6 in (D) x 13.4 in (L)

Weight: 5.1 pounds

Operating Temperature: +50°F to +131°F

Humidity: Operating, 30% to 75% Relative Humidity at 104°F

Nonoperating, up to 90% Relative Humidity at 149°F

Storage Temperature: -40°F to +167°F

1.2 Ultrasonic Generator Specifications:

Frequency: 1.0 MHz ±10%

Modes: Continuous

Pulsed ±20% Duty cycle

Pulse repetition rate: 100 Hz ±20% (Pulse Mode)

Pulse duration: 2 msec ±20%

Temporal peak/average

intensity ratio: 5:1 ±20%

Maximum output power: 22 Watts

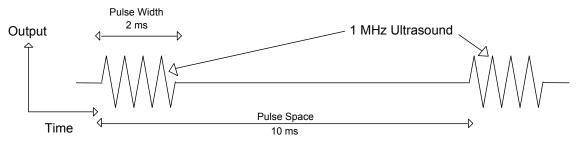
Maximum intensity: 2.2 W/cm²

Indication accuracy: ±20% (for any level above 10% of maximum)

Output description: The output waveform is continuous or pulsed as

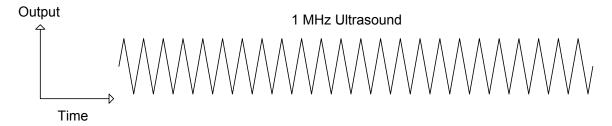
programmed by the membrane panel control. In the pulse mode the 1.0 MHz is square wave pulse

modulated. The power level is adjusted by varying the pulse amplitude. The pulse waveform is shown below:



Pulsed Waveform

In the continuous mode, the power is on at least 95% of the time the timer is running. The continuous mode waveform is shown below:



Continuous Waveform

1.3 Ultrasonic Applicator Specifications:

Piezoelectric discs: The output transducer utilizes a barium titanate disc

with a specially coated face.

Frequency: 1.0 MHz ±10%

Effective radiating area: $10 \text{ cm}^2 \pm 20\%$

Beam type: Collimating

Maximum beam

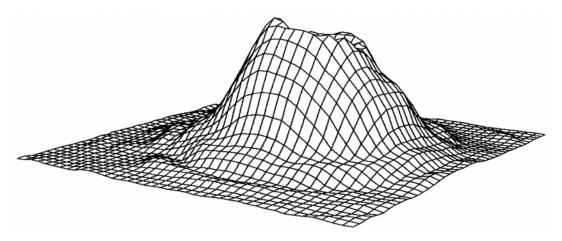
non-uniformity ratio: 6:1

Spatial Pattern: The applicator produces a collimated (cylindrical) beam

with an area of 10 cm², measured 5 mm from the ceramic disc surface (near field) when the radiation is emitted into the equivalent of an infinite medium of distilled, degassed water at 30° C, and with line voltage

variations in the range of ±10% of the rated value.

The beam of the applicator is circular in all planes parallel to the applicator face. A few inches from the face, it is a single smooth bell–shaped curve. Nearer the face the pattern varies more due to phase cancellations. A sample curve as measured in the far field is shown in the following figure.



10 cm² Applicator (1 MHz)